Efficient Parallel Transport of Deformations in Time Series of Images: From Schild's to Pole Ladder

Marco Lorenzi · Xavier Pennec

Published online: 30 October 2013

© Springer Science+Business Media New York 2013

Abstract Group-wise analysis of time series of images requires to compare longitudinal evolutions of images observed on different subjects. In medical imaging, longitudinal anatomical changes can be modeled thanks to non-rigid registration of follow-up images. The comparison of longitudinal trajectories requires the transport (or "normalization") of longitudinal deformations in a common reference frame. We previously proposed an effective computational scheme based on the Schild's ladder for the parallel transport of diffeomorphic deformations parameterized by tangent velocity fields, based on the construction of a geodesic parallelogram on a manifold. Schild's ladder may be however inefficient for transporting longitudinal deformations from image time series of multiple time points, in which the computation of the geodesic diagonals is required several times. We propose here a new algorithm, the pole ladder, in which one diagonal of the parallelogram is the baseline-to-

Marco Lorenzi and Xavier Pennec for the Alzheimer's Disease Neuroimaging Initiative.

This work was partially funded by the European Research Council (ERC advanced Grant MedYMA), ANR blanc Karametria and the EU project Care4Me.

Data used in preparation of this article were obtained from the Alzheimer's Disease Neuroimaging Initiative (ADNI) database (adni.loni.usc.edu). As such, the investigators within the ADNI contributed to the design and implementation of ADNI and/or provided data but did not participate in analysis or writing of this report. A complete listing of ADNI investigators can be found at: http://adni.loni.usc.edu/wp-content/uploads/how_to_apply/ADNI_Acknowledgement_List.pdf.

M. Lorenzi (⊠) · X. Pennec Asclepios Research Project, INRIA, Sophia Antipolis, France e-mail: marco.lorenzi@inria.fr

X. Pennec

e-mail: xavier.pennec@inria.fr

reference frame geodesic. This drastically reduces the number of geodesics to compute. Moreover, differently from the Schild's ladder, the pole ladder is symmetric with respect to the baseline-to-reference frame geodesic. From the theoretical point of view, we show that the pole ladder is rigorously equivalent to the Schild's ladder when transporting along geodesics. From the practical point of view, we establish the computational advantages and demonstrate the effectiveness of this very simple method by comparing with standard methods of transport on simulated images with progressing brain atrophy. Finally, we illustrate its application to a clinical problem: the measurement of the longitudinal progression in Alzheimer's disease. Results suggest that an important gain in sensitivity could be expected in groupwise comparisons.

Keywords Parallel transport · Affine connection · Riemannian geometry · Lie group theory · Imaging · Non-rigid registration

1 Introduction

Modeling the temporal evolution of the tissues of the body is an important goal of medical image analysis, for instance for understanding the structural changes of organs affected by a pathology, or for studying the physiological growth during the life span. For such purposes we need to analyze and compare the observed anatomical differences between follow-up sequences of anatomical images of different subjects. Non-rigid registration is one of the main instruments for modeling anatomical differences from images. The aim of non-rigid registration is to encode the observed structural changes as deformation fields densely represented in the image space, which represent the warping required to match



the observed differences. This way, the anatomical changes can be modeled and quantified by analyzing the associated deformations.

1.1 Normalizing Longitudinal Deformations in a Common Reference Frame

We can identify two distinct settings for the application of non-rigid registration: longitudinal and cross-sectional. In the former, non-rigid registration estimates the deformation field which explains the longitudinal anatomical (intrasubject) changes that usually reflect biological phenomena of interest, like atrophy or growth. In the latter, the deformation field accounts for the anatomical differences between different subjects (inter-subject), in order to match homologous anatomical regions. These two settings are profoundly different, since in the cross-sectional setting we want to compare different anatomies which might have different topologies. In this case the deformations are often a scale of magnitude higher than the ones characterizing the usually subtle variations of the longitudinal setting.

In case of group-wise analysis of longitudinal deformations, longitudinal and cross-sectional settings must be integrated in a consistent manner. In fact, the comparison of longitudinal deformations is usually performed after normalizing them in a common reference frame through the inter-subject registration, and the choice of the normalization method might have a deep impact on the following analysis. In order to preserve and accurately quantify longitudinal deformations in a reference frame space, a rigorous and reliable procedure need thus to be defined.

Normalization of longitudinal deformations can be done in different ways, depending on the analyzed feature. For instance, the scalar Jacobian determinant of longitudinal deformations represents the associated local volume change, and can be compared by scalar resampling in a common reference frame via inter-subject registration. This simple transport of scalar quantities is the basis of the classical deformation/tensor based morphometry techniques [3, 21].

If we consider vector-values characteristics of deformations instead of scalar quantities, the transport is not uniquely defined anymore. For instance, a simple method of transport consists in *reorienting* the longitudinal intrasubject displacement vector field by the Jacobian matrix of the subject-to-reference deformation. Another intuitive method was proposed by [20] and uses the *transformation conjugation* (change of coordinate system) in order to compose the longitudinal intra-subject deformation with the subject-to-reference one. As pointed out in [7], this practice could potentially introduce variations in the transported deformation and relies on the inverse consistency of the estimated deformations, which can raise numerical problems for large deformations.

1.2 Parallel Transport in Diffeomorphic Registration

Among these different normalization methods, the *parallel transport* of longitudinal deformations is a powerful and promising tool which can be used within the "diffeomorphic registration" setting, thanks to its rich mathematical background. Mathematically, parallel transporting a vector X along a curve $\gamma(t)$ consists in translating it across the tangent spaces to the curve by preserving its parallelism, according to a given derivative operation called (affine) *connection*, and indicated with $\nabla_{\gamma(t)}(X)$. The connection ∇ is a bilinear function which maps tangent vectors across nearby tangent spaces, and a vector is parallel transported along a curve if $\nabla_{\gamma(t)}(X) = 0$, for all t.

A first formulation of diffeomorphic registration was proposed with the "Large Deformation Diffeomorphic Metric Mapping (LDDMM)" setting [5, 23]. In this framework the images are registered by minimizing the length of the trajectory of transformations in the space of diffeomorphism, once specified an opportune right invariant metric. The solution is the endpoint of the flow of a *time-varying* velocity field, which is a geodesic parameterized through the Riemannian exponential. The LDDMM deformations are thus Riemannian (metric) geodesics, which are also geodesics of the Levi-Civita connection, which is the unique torsion-free connection which preserves the metric. ¹

Since LDDMM is generally computationally intensive, a different diffeomorphic registration method was later proposed with the stationary velocity field (SVF) setting [2]. In this case the diffeomorphisms are parameterized by *stationary* velocity fields through the Lie group exponential. The restriction to stationary velocity fields simplifies the registration problem and provides efficient numerical schemes for the computation of deformations. This time the flow associated to SVFs is a one-parameter subgroup, which is a geodesic with respect to the Cartan-Shouten connections [14, 17]. One-parameter subgroups are generally not metric geodesics, since there do not exist any left and right invariant metric on non-compact and non-commutative groups.

In both the LDDMM and SVF settings, the longitudinal deformation is encoded by the initial tangent velocity field. The transport of longitudinal deformations can be then naturally formulated as the parallel transport of tangent vectors along geodesics according to the underlying connection, i.e. the Levi-Civita connection in LDDMM, and the canonical symmetric Cartan-Shouten connection in the SVF setting.

As illustrated in abstract form in [1], parallel translation can be approximated infinitesimally by Jacobi fields. Following this intuition, a computational method for the parallel transport along geodesics of the right invariant metric



¹For a more detailed discussion we refer to classical books on Riemannian geometry, for example to [8].

was proposed in the LDDMM context by [25]. This framework enables to transport diffeomorphic deformations of point supported and image data, and it was applied to study the hippocampal shape changes in Alzheimer's disease [18, 19]. Although it represents a rigorous implementation of the parallel transport, it comes to the price of the computationally intense scheme for computing geodesics. More importantly, it is limited to the transport along geodesics of the right invariant metric, and does not allow to specify different metrics for longitudinal and inter-subject registrations. While from the theoretical point of view parallel transporting along a generic curve can be approximated by the parallel transport on piecewise geodesics, the effectiveness of the above methods was shown only on LDDMM geodesics, and no general computational schemes were provided.

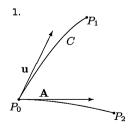
The parallel transport in the SVF setting was investigated in [14], in which an explicit formula for the parallel transport with respect to the standard Cartan-Shouten connections (left, right and symmetric) in the case of *finite dimensional Lie groups* was derived. Then it was proposed to seamlessly apply these formulas in the *infinite dimensional* case of the diffeomorphic registration of images. Although further investigations would be needed to better understand the impact of generalizing to infinite dimensions the concepts and tools defined for the Lie Group theory in finite dimension, practical examples of parallel transport of longitudinal diffeomorphisms in synthetic and real images with respect to the Cartan-Shouten connections showed to be an effective and simple way to transport tangent SVFs.

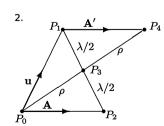
2 Contributions and Paper Structure

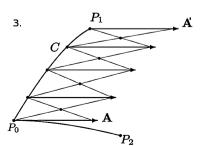
In this paper we focus on explicit discrete algorithms for parallel transport.

More specifically, we contribute the *pole ladder*, a new general and computationally efficient method for parallel transport derived from the Schild's ladder. The proposed method rely on a solid mathematical background and can be easily used in the LDDMM and SVF registration settings where diffeomorphic transformations are parameterized by their initial tangent vectors.

Fig. 1 The Schild' ladder parallel transports a vector **A** along the curve *C* by iterative construction of geodesic parallelograms







Although the Schild's ladder was known in gravitation theory for 40 years, there does not seem to be any numerical implementation of this algorithm before [13], in which we turned it into an effective algorithm for the parallel transport of deformation vectors. This manuscript is an extension of our recent conference submission [15], and elaborates over these preliminary works to provide a novel construction called the pole ladder. We show that is equivalent to the Schild's ladder when transporting along arcs of geodesics, but with the computational advantage of minimizing the number of estimation of geodesics when applied to the parallel transport of time series of deformations over multiple time points.

In Sect. 3 we detail the mathematical basis of the proposed method, while in Sect. 4 we show how these theoretical concepts can be effectively translated in the image registration context. Finally in Sect. 5 the methods are tested on the transport of synthetic longitudinal progressions, and on the statistical analysis of the longitudinal atrophy in the brain of patients affected by Alzheimer's disease.

3 Schild's and Pole Ladders for the Parallel Transport of Longitudinal Deformations

Before presenting the pole ladder, we first recall the Schild's ladder and its theoretical basis.

3.1 The Schild's Ladder

Schild's ladder is a general method for the parallel transport, introduced in the theory of gravitation in [16] after Schild's similar constructions [22]. The method infinitesimally transports a vector along a given curve through the construction of geodesic parallelograms (Fig. 1). The Schild's ladder provides a straightforward method to compute a first order approximation of the parallel transport of a vector along a curve using geodesics only. Let M a manifold and C a curve parametrized by the parameter τ with $\frac{\partial C}{\partial \tau}|_{T_0} = \mathbf{u}$, and $\mathbf{A} \in T_{P_0}M$, a tangent vector on the curve at the point $P_0 = C(0)$. Let P_1 be a point on the curve relatively close to P_0 , i.e. separated by a sufficiently small parameter value τ .

The Schild's ladder computes the parallel transport of **A** along the curve *C* as follows:

- Define a *curve* on the manifold parametrized by a parameter σ passing through the point P₀ with tangent vector [∂]/_{∂σ} | P₀ = A. Choose a point P₂ on the curve separated by P₀ by the value of the parameters σ. The values of the parameters σ and τ should be chosen in order to construct the Schild's ladder within a single coordinate neighborhood.
- 2. Let l be the *geodesic* connecting $P_2 = l(0)$ and $P_1 = l(\lambda)$, we choose the "middle point" $P_3 = l(\lambda/2)$. Now, let us define the *geodesic r* connecting the starting point P_0 and P_3 parametrized by ρ such that $P_3 = r(\rho)$. By extending the geodesic at the parameter 2ρ we reach the point P_4 . We can now pick a *curve* connecting P_1 and P_4 . The vector A' tangent to the curve at the point P_1 is the parallel translation of A along C.
- 3. If the distance between the points P_0 and P_1 is large, the above construction can be iterated for a sufficient number of small steps.

The algorithmic interest of the Schild's ladder is that it only relies on the geometrical information encoded by the geodesics. Although the geodesics on the manifold are not sufficient to recover all the information about the space properties, such as the torsion of the connection, it has been shown that the Schild's ladder describes the parallel transport with respect to the symmetric part of the connection of the space [10]. An intuitive view of that point is that the construction of the above diagram is commutative and can be symmetrized with respect to the points P_1 and P_2 . If the original connection is symmetric, then this procedure provides a correct linear approximation of the parallel transport of vectors.

3.2 The Pole Ladder

We propose here a different construction for the parallel transport of vectors based on geodesics parallelograms. If the curve *C* is geodesic, then it can be itself one of the diagonals and the Schild's ladder can therefore be adapted by requiring the computation of only one new diagonal of the parallelogram. We define in this way a different ladder scheme, that we name the "pole ladder".

We now prove that the pole ladder is actually realizing the parallel transport. In the diagram of Fig. 2, the parallel transport of the tangent vector $v = \dot{C}$ to the geodesic C is specified through the Christoffel symbols Γ_{ij}^k by the geodesic equation $\dot{\mathbf{v}} + \Gamma_{ij}^k \mathbf{v}^i \mathbf{v}^j = 0$. In a sufficiently small neighborhood the relationships can be linearized to give

$$\mathbf{v}^{k}(t) = \mathbf{v}^{k}(0) - t\Gamma_{ij}^{k}(x(0))\mathbf{v}^{i}(0)\mathbf{v}^{j}(0) + O(t^{2}),$$



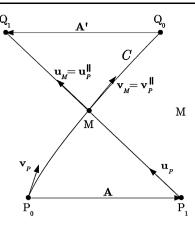


Fig. 2 The pole ladder parallel transports the vector \mathbf{A} along the geodesic C. Differently from the Schild's ladder it requires to compute only one diagonal geodesic

and by integrating:

$$x^{k}(t) = x^{k}(0) + t\mathbf{v}^{k}(0) - \frac{t^{2}}{2}\Gamma_{ij}^{k}(x(0))\mathbf{v}^{i}(0)\mathbf{v}^{j}(0) + O(t^{3}).$$

By renormalizing the length of the vector v so that $C(-1) = P_0$, C(0) = M and $C(1) = Q_0$ (and denoting $\Gamma_{ij}^k = \Gamma_{ij}^k(M)$), we obtain the relations:

$$P_0^k = M^k - \mathbf{v}_M^k - \frac{1}{2} \Gamma_{ij}^k \mathbf{v}_M^i \mathbf{v}_M^j + O(\|\mathbf{v}\|^3),$$

$$Q_0^k = M^k + \mathbf{v}_M^k - \frac{1}{2} \Gamma_{ij}^k \mathbf{v}_M^i \mathbf{v}_M^j + O(\|\mathbf{v}\|^3).$$

Similarly, we have along the second geodesic:

$$P_1^k = M^k - \mathbf{u}_M^k - \frac{1}{2} \Gamma_{ij}^k \mathbf{u}_M^i \mathbf{u}_M^j + O(\|\mathbf{u}\|^3),$$

$$Q_1^k = M^k + \mathbf{u}_M^k - \frac{1}{2} \Gamma_{ij}^k \mathbf{u}_M^i \mathbf{u}_M^j + O(\|\mathbf{u}\|^3).$$

Now, to compute the geodesics joining P_0 to P_1 and Q_0 to Q_1 , we have to use a Taylor expansion of the Christoffel symbols Γ_{ij}^k around the point M. In the following, we indicate the coordinate according to which the quantity is derived by the index after a comma: $\Gamma_{ij,a}^k = \partial_a \Gamma_{ij}^k$:

$$\Gamma_{ij}^{k}(P_0) = \Gamma_{ij}^{k} + \Gamma_{ij,a}^{k} \left(-\mathbf{v}_M^{k} - \frac{1}{2} \Gamma_{ij}^{k} \mathbf{v}_M^{i} \mathbf{v}_M^{j} \right)$$
$$+ \frac{1}{2} \Gamma_{ij,ab}^{k} \mathbf{v}_M^{a} \mathbf{v}_M^{b} + O(\|\mathbf{v}\|^3).$$

However, the Christoffel symbols are multiplied by a term of order $O(\|A\|^2)$, so that only the first term will be quadratic and all others will be of order 3 with respect to A and \mathbf{v}_M . Thus, the geodesics joining P_0 to P_1 and Q_0 to Q_1 have equations:

$$P_1^k = P_0^k + A^k - \frac{1}{2} \Gamma_{ij}^k A^i A^j + O((\|A\| + \|\mathbf{v}_M\|)^3),$$

$$Q_1^k = Q_0^k + B^k - \frac{1}{2} \Gamma_{ij}^k B^i B^j + O((\|B\| + \|\mathbf{v}_M\|)^3).$$

Equating P_1^k in the previous equations gives

$$\mathbf{u}_{M}^{k} + \frac{1}{2} \Gamma_{ij}^{k} \mathbf{u}_{M}^{i} \mathbf{u}_{M}^{j} = \mathbf{v}_{M}^{k} - A^{k} + \frac{1}{2} \Gamma_{ij}^{k} (\mathbf{v}_{M}^{i} \mathbf{v}_{M}^{j} + A^{i} A^{j}) + O((\|B\| + \|\mathbf{v}_{M}\|)^{3}).$$

Solving for \mathbf{u} as a second order polynomial in v_M and A gives

$$\mathbf{u}^{k} = \mathbf{v}_{M}^{k} - A^{k} + \frac{1}{2} (\Gamma_{ij}^{k} + \Gamma_{ji}^{k}) A^{i} \mathbf{v}_{M}^{j} + O((\|A\| + \|\mathbf{v}_{M}\|)^{3}).$$

Now equating Q_1^k in the previous equations gives

$$B^{k} - \frac{1}{2} \Gamma_{ij}^{k} B^{i} B^{j} = -A^{k} + (\Gamma_{ij}^{k} + \Gamma_{ji}^{k}) A^{i} \mathbf{v}_{M}^{j} + \frac{1}{2} \Gamma_{ij}^{k} A^{i} A^{j} + O((\|A\| + \|\mathbf{v}_{M}\|)^{3}).$$

Solving for B^k as a second order polynomial in v_M and A gives:

$$B^{k} = -A^{k} + (\Gamma_{ij}^{k} + \Gamma_{ji}^{k})A^{i}\mathbf{v}^{j} + O((\|A\| + \|\mathbf{v}_{M}\|)^{3}).$$
 (1)

To verify that this is the correct formula for the parallel transport of A, let us observe that the field A(x) is parallel in the direction of \mathbf{v}^j if $\nabla_V A = 0$, i.e. if $\partial_v A^k + \Gamma^k_{ij} A^i \mathbf{v}^j = 0$, which means that $A^k(x+\epsilon v) = A^k - \epsilon \Gamma^k_{ij} A^i \mathbf{v}^j + O(\epsilon^2)$. If the connection is symmetric, i.e. if $\Gamma^k_{ij} = \Gamma^k_{ji}$, Eq. (1) shows that the pole ladder leads to $B^k \simeq -A^k + 2\Gamma^k_{ij} A^i \mathbf{v}^j$. Thus the pole ladder is realizing the parallel transport for a length $\epsilon = 2$ (remember that our initial geodesic was defined from -1 to 1).

We have thus demonstrated that the vector -B of Fig. 2 is the transport of A and, due to the locally linear construction, it corresponds necessarily to the one transported by the Schild's ladder.

4 Application to Images

Let I_i (i = 1 ... n) be a time series of images with the baseline I_0 as reference. Consider a template image T_0 , the aim of the procedure is to compute the image T_i in order to define the transport of the sequence $I_0, ..., I_i$ in the reference of T_0 . In the sequel, we focus on the transport of a single image I_1 .

To apply the ladders in the context of the images, we define the paths in the space of images by action from the space of diffeomorphism. Let $\mathbb{I} = \{f : \mathbb{R}^3 \to \mathbb{R}\}$ the image space and let us define the action $*: M \times \mathbb{I} \to \mathbb{I}$ given by $(\varphi, I) \mapsto \varphi * I = I \circ \varphi^{-1}$, where M is the space of the diffeomorphisms. If the distance between two images in the image space is defined in terms of diffeomorphisms [25], then the

Algorithm 1 Schild's ladder for the transport of a longitudinal deformation

Let I_0 and I_1 be a series of images, and T_0 a reference frame.

- 1. Compute the geodesic $l(\lambda)$ in the space \mathbb{I} connecting I_1 and I_0 such that $l(0) = I_1$, and $l(1) = I_0$.
- 2. Define the half-space image $l(1/2) = I_{\frac{1}{2}}$.
- 3. Compute the geodesic $r(\rho)$ connecting I_0 and $I_{\frac{1}{2}}$ such that $r(0) = I_0$ and $r(1) = I_{\frac{1}{2}}$.
- 4. Define the transported follow-up image as $T_1 = r(2) = h(2) * I_0$.
- 5. The transported deformation is given by registering the images T_0 and T_1 .

Algorithm 2 Pole ladder for the transport of a longitudinal deformation

Let I_0 and I_1 be a series of images, and T_0 a reference frame.

- 1. Compute the geodesic $C(\mu)$ in the space \mathbb{I} connecting I_0 and I_0 such that $I_0 = I_0$ and $I_0 = I_0$ and $I_0 = I_0$.
- 2. Define the half-space image $C(1/2) = I_{\frac{1}{2}}$.
- 3. Compute the geodesic $g(\eta)$ connecting I_1 and $I_{\frac{1}{2}}$ such that $g(0) = I_1$ and $g(1) = I_{\frac{1}{2}}$.
- 4. Define the transported image as $T'_1 = g(2)$
- 5. Compute the path p(t) such that $p(0) = T_0$ and $p(1) = T_1'$. The transported deformation is the inverse of the registration of $p(0) = T_0$ to $p(1) = T_1'$.

geodesics in the image space are defined by the action of the geodesic paths in the space of the diffeomorphisms.

The Schild's ladder can be naturally translated in the image context (Algorithm 1), by requiring the computation of the two diagonal geodesics l and r.

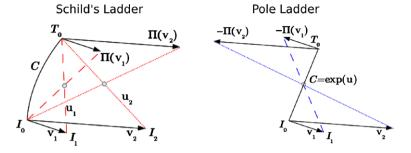
The pole ladder is similar to the Schild's one, with the difference of explicitly using as a diagonal the geodesic C which connects I_0 and T_0 (Algorithm 2). This is an interesting property since, given C, it requires the computation of only one additional geodesic, thus the transport of time series of several images is based on the same baseline-to-reference curve C (Fig. 3).

4.1 Effective Ladders by Using SVFs

We showed that Schild's and pole ladder are equivalent methods for transporting vectors with geodesic parallelogram. In this paragraph we provide an efficient implementation for the application to images within the SVF setting. Due to the similar nature of the proposed ladders schemes, in the following we refer generally to "ladder" to indicate the two techniques.



Fig. 3 Geometrical schemes in the Schild's ladder (*left*), and in the pole ladder (*right*). By using the curve *C* as diagonal, the pole ladder requires the computation of half times of the geodesics required by the Schild's ladder



Despite the straightforward formulation, Algorithms 1 and 2 require multiple evaluations of geodesics in the space of diffeomorphisms and a consequent high cost in terms of computation time and resources.

Moreover, they assume an exact matching, which is bound to lead to important numerical problems. For instance, the definition of I_1 using the forward deformation on I_0 or the backward from T_0 leads to very different results. Finally, numerical approximations introduced by exponential and logarithm maps can introduce important errors that can propagate during the iteration of the ladder. For all of these reason, we propose here to reformulate the above scheme in a computationally efficient framework using only transformations.

We use the setting of the SVFs (SVF) diffeomorphic registration as provided for example by the log-Demons [24] algorithm. In particular we base the ladder on the geodesic defined by the Lie group exponential of vector fields. Given a pairs of images I_i , $i \in \{0, 1\}$, the SVF framework parametrizes the diffeomorphism φ required to match the reference I_0 to the moving image I_1 by a SVF u. The velocity field u is an element of the Lie Algebra $\mathfrak g$ of the Lie group of diffeomorphisms G, i.e. an element of the tangent space at the identity $T_{id}G$. The diffeomorphism φ belongs to the one parameter subgroup $\varphi = \exp(t u)$ generated by u. Notice that we use here the Lie group exponential and not the Riemannian exponential to parameterize deformations with SVFs. We can therefore define the paths in the space of the diffeomorphisms from the one parameter subgroup parametrization

$$l(\lambda) = \exp(\lambda \cdot u),$$

and the correspondent paths in the image space.

Computing the ladders in the image space requires a number of interpolations and exponentiations, which could introduce biases due to the numerical approximations. Moreover the registration is constrained to be smooth and it is therefore impossible to reach a perfect match of correspondent intensities in the registered images. We take advantage of the symmetry of the geodesic parallelogram in order to define the following robust scheme.

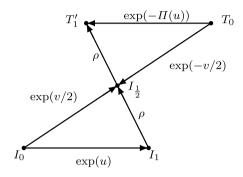


Fig. 4 Ladder with the one parameter subgroups. The transport $\exp(\Pi(u))$ is the deformation $\exp(v/2) \circ \exp(u) \circ \exp(-v/2)$

With reference to Fig. 4:

- 1. Let $I_1 = \exp(u) * I_0$.
- 2. Compute

$$v = \underset{v \in \mathbb{G}}{\operatorname{argmin}} E \left(T_0 \circ \exp(-v/2), I_0 \circ \exp(v/2) \right),$$

where E is a generic registration energy functional to be minimized.

The half space image $I_{\frac{1}{2}}$ can be defined in terms of v/2 as $\exp(-v/2)*T_0$ or $\exp(v/2)*I_0$. While from the theoretical point of view the two images are identical, the choice of one of them, or even their mean, introduces a bias in the construction. The definition of the half step image can be bypassed by relying on the symmetric construction of the parallelogram.

3. The transformation from I_1 to $I_{\frac{1}{2}}$ is $\rho = \exp(v/2) \circ \exp(-u)$ and the symmetry leads to

$$\exp(\Pi(u)) = \exp(v/2) \circ \rho^{-1}$$
$$= \exp(v/2) \circ \exp(u) \circ \exp(-v/2).$$

The transport of the deformation $\varphi = \exp(u)$ can be therefore obtained through the conjugate action operated by the deformation parametrized by v/2.

Since the direct computation of the conjugation by composition is potentially biased by the spatial discretization, we propose a numerical scheme to correctly evaluate the transport directly in the Lie Algebra.



4.2 BCH Formula for the Conjugate Action

The Baker Campbell Hausdorff (BCH) formula was introduced in the SVF diffeomorphic registration in [6] and provides an explicit way to compose diffeomorphisms parameterized by SVFs by operating in the associated Lie Algebra. More specifically, if v,u are SVFs, then $\exp(v) \circ \exp(u) = \exp(w)$ with $w = \mathrm{BCH}(v,u) = v + u + \frac{1}{2}[v,u] + \frac{1}{12}[v,[v,u]] - \frac{1}{12}[u,[v,u]] + \cdots$. In particular, for small u, the computation can be truncated to any order to obtain a valid approximation for the composition of diffeomorphisms. Applying the truncate BCH to the conjugate action leads to

$$\Pi_{\text{BCH}}(u) \simeq u + [v/2, u] + \frac{1}{2}[v/2, [v/2, u]].$$
(2)

To establish this formula, let consider the following second order truncation of the BCH formula

BCH(
$$(v/2, u) \simeq v/2 + u + \frac{1}{2}[v/2, u] + \frac{1}{12}[v/2, [v/2, u]]$$

$$-\frac{1}{12}[u, [v/2, u]].$$

The composition

$$\Pi_{BCH}(u) = BCH(v/2, BCH(u, -v/2))$$

is

$$\Pi(u)^{v} = \underbrace{v/2 + \text{BCH}(u, -v/2)}_{A} + \underbrace{\frac{1}{2}[v/2, \text{BCH}(u, -v/2)]}_{B}$$

$$+ \underbrace{\frac{1}{12}[v/2, [v/2, \text{BCH}(u, -v/2)]}_{C}$$

$$- \underbrace{\frac{1}{12}[\text{BCH}(u, -v/2), [v/2, \text{BCH}(u, -v/2)]]}_{D}.$$

The second order truncation of the four terms is:

$$A \simeq u + \frac{1}{2}[u, -v/2] + \frac{1}{12}[u, [u, -v/2]]$$

$$- \frac{1}{12}[-v/2, [u, -v/2]],$$

$$B \simeq \frac{1}{2}[v/2, u] + \frac{1}{4}[v/2, [u, -v/2]],$$

$$C \simeq \frac{1}{12}[v/2, [v/2, u]],$$

$$D \simeq -\frac{1}{12}[u, [v/2, u]] + \frac{1}{12}[v/2, [v/2, u]].$$

From the additive and anticommutative properties of the Lie bracket, adding the four terms leads to (2).

Iterative Computation of the Ladder Once defined the formula for the computation of the ladder, we need a consistent scheme for the iterative construction along trajectories. We recall that the transport by geodesic parallelograms holds only if both sides of the parallelogram are sufficiently small, which in our case means that both longitudinal and inter-subject vectors must be small. This is not the case in practice, since the inter-subject deformation is usually very strong. By definition, the ladder requires to scale down vectors to a sufficiently small neighborhood, in order to correctly approximate the transport by parallelograms.

From the theoretical point of view, the degree of approximation of the ladder is proportional to the curvature of the space of deformations. This can be seen by the higher order terms that we dropped off in the proof of Sect. 3.2, which are all derivatives of the Christoffel symbols. While on a linear space the ladder is the exact parallel transport, when working on curved spaces the error resulting from the non-infinitesimal geodesic parallelogram is proportional to the distance between the points.

From the numerical point of view, we notice that Formula (2) requires the computation of the Lie brackets of the velocity fields. Lie brackets involve the differentiation of the vector which is usually computed on images by finite differences, and which are know to be very sensitive to noise and to be unstable in case of large deformations.

For all these reasons we propose the following iterative scheme based on the properties of SVFs. To provide a sufficiently small vector for the computation of the conjugate we observe that

$$\exp(v) \circ \exp(u) \circ \exp(-v)$$

$$= \exp\left(\frac{v}{n}\right) \circ \dots \circ \exp\left(\frac{v}{n}\right) \circ \exp(u) \circ \exp\left(-\frac{v}{n}\right)$$

$$\circ \dots \circ \exp\left(-\frac{v}{n}\right)$$


The conjugation can then be recursively computed in the following way:

- 1. Scaling step. Find n such that v/n is small.
- 2. Ladder Step. Compute $w = u + \left[\frac{v}{n}, u\right] + \frac{1}{2}\left[\frac{v}{n}, \left[\frac{v}{n}, u\right]\right]$.
- 3. Let u = w.
- 4. Iterate the steps 2 and 3 *n* times.

The BCH formula allows to perform the transport directly in the Lie algebra and avoids multiple exponentiation and interpolations, thus reducing the bias introduced by the numerical approximations. Moreover, this method preserves the original "ladder" formulation, operated along the intersubject geodesic $\exp(tv)$. In fact it iterates the construction of the ladder along the path $\exp(tv)$ over small steps of size $\exp(\frac{v}{n})$.



Fig. 5 Impact of the step-size on the pole ladder. Left: the longitudinal deformation of the shrinking ball was transported in the ellipsoidal target space with the pole ladder. The BCH scheme of Sect. 4.2 was applied (1) directly on the inter-subject SVF (step-size = 1), and (2) iterated by scaling the SVF in order to satisfy the condition $\max_{x \in \Omega} \|v(x)\|/n < \delta$ (resulting step-size =16). *Right*: The log-Jacobian determinant of the transported deformations shows that a larger step-size leads to more unstable results



The stability of the proposed method critically depends from the initial scaling step n, which determines the stepsize of the numerical scheme. Ideally the step-size should depend on the curvature, and should be therefore small enough in order to minimize the error in case of highly curved space. For this purpose, given the image domain Ω , we define a global scaling factor n in order to guarantee that the given SVF stays sufficiently close to 0, i.e. in order to satisfy the global condition $\max_{x \in \Omega} \|v(x)\|/n < \delta$, with $\delta = 0.5 * \text{voxel_size}$. This condition ensures reasonably small SVFs, and thus enables the iterative construction of the parallelogram in small neighborhoods.

Section 5.1 shows an example of the impact of the stepsize on the transport of longitudinal deformations.

4.3 Conjugate Action from the Exponential Map

In this section we provide a formula alternative to Formula (2) for computing the transport by conjugate action from the definition of the exponential:

$$\exp(u) = \lim_{n \to \infty} \left(\operatorname{Id} + \frac{u}{n} \right)^n.$$

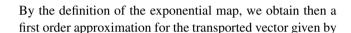
We can write:

$$\exp(\Pi_{\text{conj}}(u))$$

$$= \lim_{n \to \infty} \left(\exp(v/2) \circ \left(\text{Id} + \frac{u}{n} \right) \circ \exp(-v/2) \right)^n.$$

Let
$$y = \exp(-v/2)(x)$$
 and $\phi(x) = \exp(v/2)(x)$, then

$$\begin{split} \exp(\Pi_{\operatorname{conj}}(u)) &= \lim_{n \to \infty} \left(\phi \left(y + \frac{u(y)}{n} \right) \right)^n \\ &= \lim_{n \to \infty} \left(\operatorname{Id} + \frac{1}{n} \left(\operatorname{D}(\phi(y)) |_{\phi^{-1}(x)} \cdot u \circ \phi^{-1}(x) \right) \right. \\ &+ O(\|u\|^2) \right)^n. \end{split}$$



$$\Pi_{\text{coni}}(u) = D\left(\exp(v/2)\right)|_{\exp(-v/2)} \cdot u \circ \exp(-v/2). \tag{3}$$

We note that $D(\exp(v/2))|_{\exp(-v/2)} = D(\exp(-v/2))^{-1}$. This method provides a formula which enables to compute the transport by reorienting the field $u \circ \exp(-v/2)$ by the matrix field $D(\exp(v/2))$ resampled by $\exp(-v/2)$, or equivalently, by the matrix field $D(\exp(-v/2))^{-1}$.

From a theoretical point of view the results obtained from formula (2) and (3) are equivalent in the continuous domain:

$$\Pi_{\text{conj}}(u) = u + D(v/2) \cdot u - Du \cdot v/2 + O(\|v\|^2)$$

$$\simeq \Pi_{\text{BCH}}(u).$$

Formula (3) is however potentially more unstable from the numerical point of view, since it requires to interpolate matrix fields which should be computed with specific numerical schemes. For this reason the following experimental section focuses only on the ladders computed with the BCH scheme of formula (2).

5 Experiments on Synthetic and Real Data

5.1 Impact of the Step-Size of the Pole Ladder

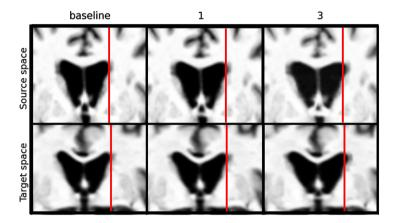
A synthetic longitudinal deformation was created by shrinking a spherical reference image (Fig. 5, left). The longitudinal deformation of the shrinking sphere was transported in an ellipsoidal target space with the pole ladder. The BCH scheme was first directly applied on the inter-subject SVF (step-size = 1), and then iteratively applied as proposed in Sect. 4.2 by scaling the inter-subject SVF. The condition $\max_{x \in \Omega} \|v(x)\|/n < 0.5 \cdot \text{voxel_size}$ led to a step-size n = 16.



Table 1 Different methods of transport and transported features. From the SVF we can infer transformations from which we can extract scalar measures, while the reverse is not possible

	SVF	Transformation	Scalar measure
	(u)	$(\varphi = \exp(u))$	(J, log J)
Interpolation of scalar	No	No	Yes
Conjugate action	No	Yes	Yes
Schild's ladder	Yes	Yes	Yes
Pole ladder	Yes	Yes	Yes
Reorientation	Yes	Yes	Yes

Fig. 6 Transport of time series of images. Top row: original longitudinal trajectory for the ventricular expansion at the different scaling factors. Bottom row: transported longitudinal sequence in the target space. The vertical lines indicate reference ventricles boundary



The analysis of the log-Jacobian determinant maps associated to the transported deformation shows that when the step-size is large the transport is more noisy and unstable (Fig. 5, right). On the contrary, the proposed iterative computation leads to smooth and more stable results. This is confirmed by observing the histogram profile of the log-Jacobian determinant maps. The iterative scheme leads to values that are closer to the ones of the original longitudinal deformation, while when using a large step size the differences are more remarkable.

5.2 Comparison of Different Methods of Transport

We created a series of simulated deformations based on the deformation field that matches the baseline scan (I_0) of a patient from the ADNI dataset to the 1-year followup of the same patient, computed using the LCC-Demons algorithm [11]. The ventricular expansion was extracted by masking the corresponding SVF v with a mask including the ventricles. The deformations in the remaining areas of the brain were imposed to be negligible multivariate Gaussian noise. The SVF v was then increasingly scaled ($v_i = f_i v$, with $f_i = 0.5, 1, 2, 3$) and the resulting deformations fields $\varphi_i = \exp(v_i)$ were used to warp the baseline scan I_0 to generate a longitudinal progression of serial images I_i with increasing ventricular expansions.

The longitudinal progression was then transported in five new reference spaces given by the images of five other patients (target space T_0^k , k = 1, ..., 5) along the deformation ψ_T^k using different methods:

- Schild's and pole ladders (BCH scheme). Conjugate Action: $Ad_{\psi_T^k}(\varphi_i) = \psi_T^{k(-1)} \circ \varphi_i \circ \psi_T^k$. Reorientation of the SVF v_i by the Jacobian Matrix of the deformation $\psi_T^k \colon J_{\psi_T^k} v_i$.

As summarized in Table 1, not all the methods operate on the same features and a direct comparison is not always possible. To test the accuracy of the transport, the different methods were quantitatively compared on the scalar measures representing the amount of change induced in the ventricles. The ventricles masks were segmented for I_0 and T_0^k using a semi-automated method [26]. The analyzed features were the average Jacobian and log-Jacobian determinant of the transported deformation, representing respectively the average volume change of the ventricles and the flux of the deformation across the ventricles boundaries (boundary shift) [11].

We note that conjugate action, reorientation, and simple interpolation of scalar fields, are transport methods that are currently majorly employed in applied medical imaging studies [4, 7, 9, 20].

5.3 Results

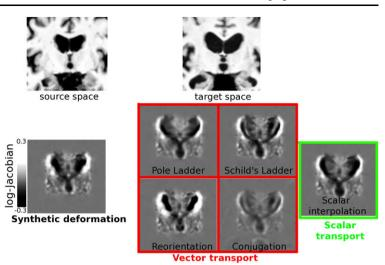
In Fig. 6, we see an example of synthetic time series of images transported by our pole ladder. The series is consistent with the original trajectory of ventricular expansion while adapting to the new reference.

Figure 7 compares the log-Jacobian scalar image derived from the different methods for a sample subject. The Conju-



Fig. 7 Log-Jacobian maps of the transported deformation field from the source space I_0 to a patient's target space. Left: log-Jacobian map corresponding to the synthetic intra-subject deformation φ_1 in the source space. Right: log-Jacobian maps of the deformation in the target space transported thanks to: pole ladder, Schils's ladder, Reorientation, Conjugation, and scalar interpolation of the original log-Jacobian map. Schild's and pole ladders provide stable results which are consistent with the simple scalar transport

Table 2 Average measures (standard deviation) of ventricular changes associated to the initial longitudinal deformations in the source space (first row), and to the deformations transported with the different methods in the target spaces. Pole ladder performs similarly to the scalar interpolation while transporting in addition the full SVF



Scaling factor	0.5	1	2	3		
	Jacobian determinant					
Source space	1.052	1.074	1.091	1.106		
Schild's ladder (BCH)	1.062 (0.8e-2)	1.094 (1e-2)	1.119 (1.3e-2)	1.13 (1.8e-2)		
Pole ladder (BCH)	1.052 (1e-2)	1.063 (1.2e-2)	1.075 (1.3e-2)	1.086 (1.3e-2)		
Reorientation	1.038 (0.6e-2)	1.039 (1e-2)	1.033 (1.5e-2)	1.02 (2.1e-2)		
Conjugate Action	1.026 (0.2e-2)	1.038 (0.3e-2)	1.049 (0.4e-2)	1.063 (0.4e-2)		
Scalar Interpolation	1.054 (0.59e-2)	1.077 (1.12e-2)	1.092 (1.7e-2)	1.100 (2.4e-2)		
		log Jacobian determinant				
Source Space	0.419	0.63	0.834	1.03		
Schild's ladder (BCH)	0.49 (5e-2)	0.8 (6.1e-2)	1.14 (5.4e-2)	1.47 (5.7e-2)		
pole ladder (BCH)	0.37 (9.4e-2)	0.56 (14e-2)	0.75 (18e-2)	0.93 (23e-2)		
Reorientation	0.5 (8.9e-2)	0.76 (13e-2)	1.02 (19e-2)	1.26 (21e-2)		
Conjugate Action	0.21 (0.5e-2)	0.32 (1.2e-2)	0.43 (2e-2)	0.38 (29e-2)		
Scalar Interpolation	0.44 (9.5e-2)	0.66 (17e-2)	0.86 (26e-2)	1.03 (36e-2)		

gate method and the Reorientation led to more noisy maps, while for the pole and Schild's ladder (BCH scheme) the resulting Jacobian map adapts to the new reference space while remaining sufficiently smooth, consistently with the simple scalar interpolation of the original log-Jacobian map in the target space.

Table 2 shows the amount of changes measured with the different methods. We note that the pole ladder provides in most of the cases results similar to those obtained by the simple scalar interpolation, and generally very close to the ones measured in the original reference.

5.4 One Year Follow-up Changes on Alzheimer's Disease

5.4.1 Experimental Data

Data used in the preparation of this article were obtained from the Alzheimer's Disease Neuroimaging Initiative (ADNI) follow-up I_1 scans were selected for 135 subjects affected

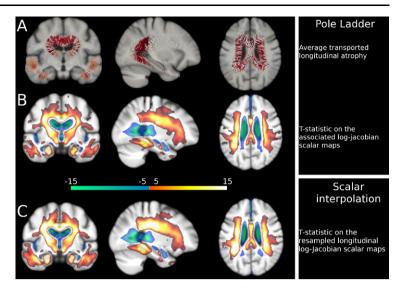
database (adni.loni.usc.edu). The ADNI was launched in 2003 by the National Institute on Aging (NIA), the National Institute of Biomedical Imaging and Bioengineering (NIBIB), the Food and Drug Administration (FDA), private pharmaceutical companies and non-profit organizations, as a \$60 million, 5-year public-private partnership. The Principal Investigator of this initiative is Michael W. Weiner, MD, VA Medical Center and University of California–San Francisco. ADNI is the result of efforts of many coinvestigators from a broad range of academic institutions and private corporations, and subjects were recruited from over 50 sites across the US and Canada. For up-to-date information, see www.adni-info.org.

5.4.2 Longitudinal Analysis

Images corresponding to the baseline I_0 and the one-year



Fig. 8 One year structural changes for 135 Alzheimer's patients. (A) Mean of the longitudinal SVFs transported in the template space with the pole ladder. We notice the lateral expansion of the ventricles and the contraction in the temporal areas. (B) T-statistic for the correspondent log-Jacobian values significantly different from 0 (p < 0.001 FDR corrected). (C) T-statistic for longitudinal log-Jacobian scalar maps resampled from the subject to the template space. Cool color: significant expansion; Warm color: significant contraction (Color figure online)



by Alzheimer's disease from the ADNI database. For each subject i, the pairs of scans were rigidly aligned. The baseline was linearly registered to a reference template and the parameters of the transformation were applied to I_1^i . Finally, for each subject, the longitudinal changes were measured by non-rigid registration using the LCC-Demons algorithm [11].

The resulting deformation fields $\varphi_i = \exp(v_i)$ were transported with the pole ladder (BCH scheme) in the template reference along the subject-to-template deformation. The group-wise longitudinal progression was modeled as the mean of the transported SVFs v_i . The areas of significant longitudinal changes were investigated by one-sample t-test on the group of log-Jacobian scalar maps corresponding to the transported deformations, in order to detect the areas of measured expansion/contraction significantly different from zero.

For sake of comparison, the one sample t-statistic was tested on the subject specific longitudinal log-Jacobian scalar maps warped into the template space along the subject-to-template deformation. This is the classical transport used in tensor's based morphometry studies [4].

5.4.3 Results

Figure 8 shows a detail from the mean SVF from the transported one-year longitudinal trajectories. The field flows outward from the ventricles to indicate a pronounced enlargement. Moreover, we notice an expansion in the temporal horns of the ventricles as well as a consistent contracting flow in the temporal areas. The same effect can be statistically quantified by evaluating the areas where the log-Jacobian maps are statistically different from zero. The areas of significant expansion are located around the ventricles and spread in the CSF areas, while a significant contraction

is appreciable in the temporal lobes, hippocampi, parahippocampal gyrus and in the posterior cingulate. The statistical result is in agreement with the one provided by the simple scalar interpolation of the longitudinal subject specific log-Jacobian maps. In fact we do not experience any substantial loss of localization power by transporting SVFs instead of scalar log-Jacobian maps. However by parallel transporting we preserve also the multidimensional information of the SVFs that, as experienced in [12], potentially leads to more powerful voxel-by-voxel comparisons than the ones obtained with univariate tests on scalars.

6 Conclusions and Perspectives

In this study we proposed a novel framework for the transport of longitudinal deformations in a reference space from time series of images. The mathematical formulation was combined with an effective computational scheme in order to provide a solution for the transport of vector fields.

From the applicative point of view, the availability of multivariate features in a common space could provide novel information for the understanding of biological processes. Moreover, although designed for transporting vector quantities, the method showed also good results in transporting scalar measures, by preserving smoothness of the corresponding spatial maps and providing accurate numerical evaluations. This is an interesting feature which could increase the power in TBM-like group-wise statistical analysis as well as opening the way to reliable multivariate groupwise analysis. The high spatial resolution of the statistical results on the experiment on the real data suggests a high precision of the procedure in transporting the different subject-specific trajectories. When associating the proposed transport with specific frameworks for the estimation of longitudinal trajectories, we were able to consistently model



the longitudinal changes in clinical populations by including multiple time points, and to compare the progression of different clinical groups on a multidimensional basis [12]. As shown in the experimental section, the stability of the proposed ladder critically depends on the choice of the scaling factor.

Even though the proposed scheme seems to provide reasonable and stable results, further perspective studies are required in order to investigate the numerical issues related to the step-size of the iterative computation. Finally, the comparison of the pole ladder with other computational schemes of the parallel transport, such as with the one proposed in [25], might shed more light on the theoretical and numerical properties of different methods of transport.

Acknowledgements This was partially supported by the ANR-blanc grant Karametria (2010-2013) (on a generic and extensible toolbox for feature-based morphometry in neuroimaging) from the French National research Agency and by the European Research Council through the ERC Advanced Grant MedYMA 2011-2018 (on Biophysical Modeling and Analysis of Dynamic Medical Images).

Data collection and sharing for Sect. 5.4 was funded by the Alzheimer's Disease Neuroimaging Initiative (ADNI) (National Institutes of Health Grant U01 AG024904). ADNI is funded by the National Institute on Aging, the National Institute of Biomedical Imaging and Bioengineering, and through generous contributions from the following: Abbott; Alzheimer's Association; Alzheimer's Drug Discovery Foundation; Amorfix Life Sciences Ltd.; AstraZeneca; Bayer Health-Care; BioClinica, Inc.; Biogen Idec Inc.; Bristol-Myers Squibb Company; Eisai Inc.; Elan Pharmaceuticals Inc.; Eli Lilly and Company; F. Hoffmann-La Roche Ltd and its affiliated company Genentech, Inc.; GE Healthcare; Innogenetics, N.V.; IXICO Ltd.; Janssen Alzheimer Immunotherapy Research & Development, LLC.; Johnson & Johnson Pharmaceutical Research & Development LLC.; Medpace, Inc.; Merck & Co., Inc.; Meso Scale Diagnostics, LLC.; Novartis Pharmaceuticals Corporation; Pfizer Inc.; Servier; Synarc Inc.; and Takeda Pharmaceutical Company. The Canadian Institutes of Health Research is providing funds to support ADNI clinical sites in Canada. The grantee organization is the Northern California Institute for Research and Education, and the study is coordinated by the Alzheimer's Disease Cooperative Study at the University of California, San Diego. ADNI data are disseminated by the Laboratory for Neuro Imaging at the University of California, Los Angeles. This research was also supported by NIH grants P30 AG010129 and K01 AG030514.

References

- Arnold, V.I.: Mathematical Methods of Classical Mechanics vol. 60. Springer, Berlin (1989)
- Arsigny, V., Commowick, O., Pennec, X., Ayache, N.: A Log-Euclidean framework for statistics on diffeomorphisms. In: Medical Image Computing and Computer-Assisted Intervention— MICCAI, vol. 9, pp. 924–931 (2006)
- Ashburner, J., Friston, K.: Voxel-based morphometry—the methods. NeuroImage 11, 805–821 (2000)
- Ashburner, J., Ridgway, G.R.: Symmetric diffeomorphic modeling of longitudinal structural MRI. Front. Neurosci. 6, 197 (2012). doi:10.3389/fnins.2012.00197
- Beg, M.F., Miller, M.I., Trouve, A., Younes, L.: Computing large deformation metric mappings via geodesic flows of diffeomorphisms. Int. J. Comput. Vis. 61(2), 139–157 (2005)

- Bossa, M., Hernandez, M., Olmos, S.: Contributions to 3D diffeomorphic atlas estimation: application to brain images. In: Medical Image Computing and Computer-Assisted Intervention—MICCAI, vol. 10, pp. 667–674 (2007)
- Bossa, M., Zacur, E., Olmos, S.: On changing coordinate systems for longitudinal tensor-based morphometry. In: Spatio Temporal Image Analysis Workshop (STIA), (2010)
- do Carmo, M.: Riemannian Geometry. Mathematics. Birkhäuser, Boston (1992)
- Duchateau, N., De Craene, M., Pennec, X., Merino, B., Sitges, M., Bijnens, B.: Which reorientation framework for the atlas-based comparison of motion from Cardiac image sequences? In: Spatio-Temporal Image Analysis for Longitudinal and Time-Series Image Data. Lecture Notes in Computer Science, vol. 7570, pp. 25–37. Springer, Berlin (2012)
- Kheyfets, A., Miller, W., Newton, G.: Schild's Ladder parallel transport for an arbitrary connection. Int. J. Theor. Phys. 39(12), 41–56 (2000)
- Lorenzi, M., Ayache, N., Frisoni, G.B., Pennec, X.: LCC-Demons: a robust and accurate symmetric diffeomorphic registration algorithm. Neuroimage (2013)
- 12. Lorenzi, M., Ayache, N., Frisoni, G.B., Pennec, X.: Mapping the effects of $A\beta_{1-42}$ levels on the longitudinal changes in healthy aging: hierarchical modeling based on stationary velocity fields. In: MICCAI. LNCS, pp. 663–670. Springer, Berlin (2011)
- Lorenzi, M., Ayache, N., Pennec, X.: Schild's Ladder for the parallel transport of deformations in time series of images. In: Information Processing in Medical Imaging—IPMI, vol. 22, pp. 463–474 (2011)
- Lorenzi, M., Pennec, X.: Geodesics, parallel transport & oneparameter subgroups for diffeomorphic image registration. Int. J. Comput. Vis. (2012)
- Lorenzi, M., Pennec, X.: Parallel transport with pole ladder: application to deformations of time series of images. In: International Conference on Geometric Science of Information—GSI (2013)
- Misner, C.W., Thorne, K.S., Wheeler, J.: Gravitation. Freeman, New York (1973)
- 17. Postnikov, M.M.: Geometry VI: Riemannian Geometry. Encyclopedia of Mathematical Science. Springer, Berlin (2001)
- Qiu, A., Albert, M., Younes, L., Miller, M.: Time sequence diffeomorphic metric mapping and parallel transport track timedependent shape changes. Neuroimage 45(1) (2009)
- Qiu, A., Younes, L., Miller, M., Csernansky, J.: Parallel transport in diffeomorphisms distinguish the time-dependent pattern of hippocampal surface deformation due to healthy aging and dementia of the Alzheimer's type. Neuroimage 40(1) (2008)
- Rao, A., Chandrashekara, R., Sanchez-Hortiz, G., Mohiaddin, R., Aljabar, P., Hajnal, J., Puri, B., Rueckert, D.: Spatial transformation of motion and deformation fields using nonrigid registration. IEEE Trans. Med. Imaging 23(9) (2004)
- Riddle, W.R., Li, R., Fitzpatrick, J.M., DonLevy, S.C., Dawant, B.M., Price, R.R.: Characterizing changes in MR images with color-coded Jacobians. Magn. Reson. Imaging 22(6), 769–777 (2004)
- Schild, A.: Tearing geometry to pieces: more on conformal geometry. Unpublished lecture. Princeton University relativity seminar (1970)
- Trouvé, A.: Diffeomorphisms groups and pattern matching in image analysis. Int. J. Comput. Vis. 28(3), 213–221 (1998)
- Vercauteren, T., Pennec, X., Perchant, A., Ayache, N.: Symmetric Log-domain diffeomorphic registration: a Demons-based approach. In: Proceedings of Medical Image Computing and Computer Assisted Intervention (MICCAI), vol. 5241, pp. 754–761 (2008)
- Younes, L.: Jacobi fields in groups of diffeomorphisms and applications. Q. Appl. Math., 113–134 (2007)



 Yushkevich, P., Piven, J., Hazlett, H., Smith, R., Ho, S., Gee, J., Gerig, G.: User-guided 3D active contour segmentation of anatomical structures: significantly improved efficiency and reliability. Neuroimage 31(3) (2006)



Marco Lorenzi is currently a post-doctoral researcher in the Asclepios Project Team at INRIA Sophia Antipolis, France. He received his PhD in 2012 in INRIA Sophia Antipolis. His thesis was directed by Xavier Pennec, Nicholas Ayache, and Giovanni Frisoni. Between 2007 and 2009 he was in the Laboratory of Neuroimaging and Telemedicine of the Fatebenefratelli Institute directed by Giovanni Frisoni (Brescia, Italy), working on the analysis of MR and FDG-PET images in Alzheimer's disease.



Xavier Pennec is currently a research scientist in the Asclepios Team Project at INRIA Sophia Antipolis, France. He received his PhD in Computer Science in 1996 at the Ecole Polytechnique, Paris, France. His main interests are in the medical image processing field, especially in the statistical treatment of geometric features, medical image registration, and computational anatomy.

